As a self-employed applicant, what documents do I need to provide?



SCENARIO 1

I was self-employed for the full previous tax year and have filed my IR3.

I was self-employed for the period 1 April 2018 - 31 March 2019 and I have filed my IR3 to Inland Revenue.

When submitting your application for First Home Partner, you will need to provide:

IRD Individual Income Tax Return for the tax year ending 31 March 2019.

We have included a guide on how to obtain this document on page 2.

SCENARIO 2

I was self-employed for the full previous tax year and have not filed my IR3.

I was self-employed during 1 April 2018 - 31 March 2019 and I have not yet filed my IR3 to Inland Revenue.

When submitting your application for First Home Partner, you will need to provide:

Personal IR3 for the last tax year ending 31 March 2019.

Please note: We only accept IR3 documents that have been prepared by an accountant.

SCENARIO 3

I was self-employed for part of the previous tax year.

I was only self-employed for part of the last tax year ending 31 March 2019. I was unemployed or an employee for the rest.

When submitting your application for First Home Partner, you will need to provide:

IRD Individual Income Tax Return for the tax year ending 31 March 2019.

We have included a guide on how to obtain this document on page 2.

SCENARIO 4

I became self-employed after the previous tax year ended.

I became self-employed after 31 March 2019.

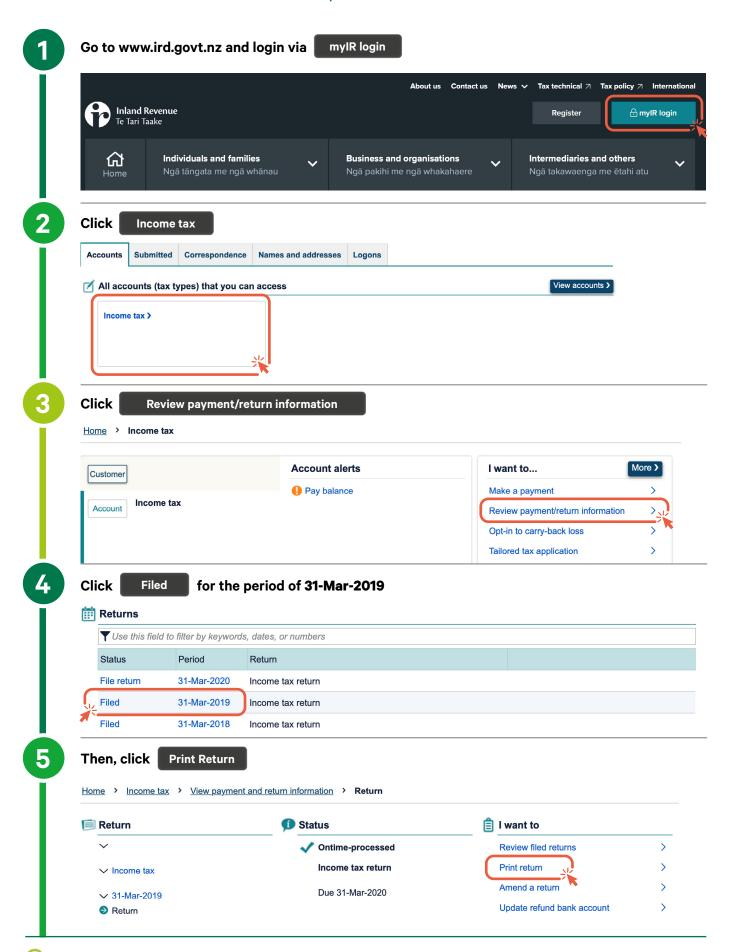
When submitting your application for First Home Partner, you will need to provide:

IRD Summary of Earnings for the last tax year ending 31 March 2019.

We have included a guide on how to obtain this document on page 3.

Finding your IRD Individual Income Tax Return is easy

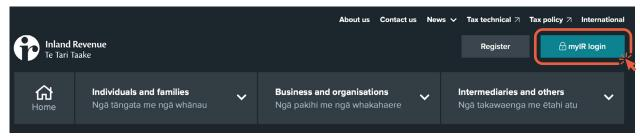




Finding your IRD income summary is easy



myIR login Go to www.ird.govt.nz and login via



Click Income tax



Ensure Last 12 months is selected from the dropdown box. Then click View details



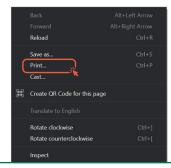
Then, click Print income details

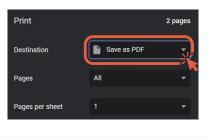


PLEASE NOTE:

Manually enter the dates we provided to ensure all earnings made in the last 12 months are included in this document.

Right mouse click on the document, click on Print, and save as a PDF





This will create a PDF that you can include as part of your application